15

1503 02

Jack connectors



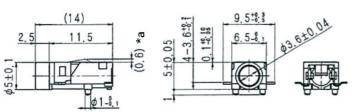
Jack chassis socket acc. to JIS C 6560 JC35J3A, 3.5 mm, 3 poles/stereo, angular version, for printed circuit boards, surface mounting technology (SMT), manual soldering only

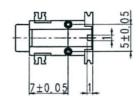
1 of 3 09/2023

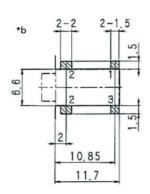


15 1503 02

0.9±0.3 2 0.9±0.3 2 0.9±0.3 2









Environmental conditions

Temperature range -20 °C/+70 °C

Materials

Insulating body PBT, HB according to UL94
Contact spring Cu alloy, tin-plated/silver-plated
Inner sleeve

Mechanical data

 $\begin{array}{ll} \text{Mating cycles} & 5000 \\ \text{Insertion force} & 5-30 \ N^1 \\ \text{Withdrawal force} & 5-30 \ N^1 \end{array}$

¹ measured with a gauge plug

Electrical data (at Tamb 20 °C)

 $\begin{array}{lll} \text{Contact resistance} & < 30 \text{ m}\Omega \\ \text{Rated current} & 1 \text{ A} \\ \text{Rated voltage} & 34 \text{ V AC/DC} \\ \text{Rated impulse voltage} & 500 \text{ V/60 s} \\ \text{Insulation resistance} & > 100 \text{ M}\Omega \\ \end{array}$

Associated products

Counterparts

 C* 1532 07
 C* KLS 40
 C* KLS 44

☑ WKLS 40

2 of 3 09/2023

^{*}a with mated plug

^{*}b printed circuit board layout, components side view



15 1503 02

Designation	Pole Number	PU (Pieces)	MDQ (Pieces)
1503 02	3	500	500

Packaging:

in bulk, in a cardboard box or a plastic bag

3 of 3 09/2023