

15 1503 09

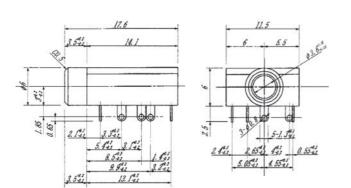
# Jack connectors

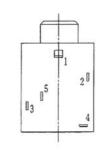


Jack chassis socket acc. to JIS C 6560 JC35J3B, 3.5 mm, 3 poles/stereo, angular version, with 2 break contacts and solder eyes, for printed circuit boards, for back side mounting

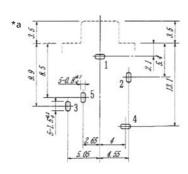
1 of 3 09/2023

☑ KLS 44









### **Environmental conditions**

Temperature range  $-10 \,^{\circ}\text{C}/+70 \,^{\circ}\text{C}$ 

### Materials

Insulating body PBT GF, V-0 according to UL94

Contact spring Cu alloy, silver-plated

Cover PC, HB

Knurled nut CuZn, nickel-plated

## Mechanical data

Mating cycles  $\geq$  5000 Insertion force 3–20 N<sup>1</sup> Withdrawal force 3–20 N N<sup>1</sup>

<sup>1</sup> measured with a gauge plug

## Electrical data (at Tamb 20 °C)

Contact resistance  $\leq 30 \text{ m}\Omega$ Rated current 1A Rated voltage 34 V AC/DC Rated impulse voltage 250 V/60 s Insulation resistance  $\geq 100 \text{ M}\Omega$ 

# Associated products

Counterparts

🗗 1532 07 🕝 KLS 40

☑ WKLS 40

\*a printed circuit board layout, solder side view



1503 09 15

Designation	Pole Number	PU (Pieces)	MDQ (Pieces)
1503 09	3	500	500

**Packaging:** in bulk, in a cardboard box or a plastic bag

3 of 3 09/2023